



3M[™] Glass Finishes

3M[™] FASARA[™] Glass Finishes
3M[™] DI-NOC[™] Glass Finishes
3M[™] CRYSTAL Dusted and Frosted Glass Finishes
3M[™] DICHROIC Glass Finishes

2020-2021



1

3 M[™] Glass Finishes

With over 100+ unique designs, patterns and textures, 3M[™] Glass Finishes give you an easy way to add that extra element of design to your space.

At 3 M we offer a variety of portfolios to choose from — each developed with a specific design need in mind, including: 3 M [™] FASARA[™] Glass Finishes, 3 M [™] DI-NOC [™] Glass Finishes, 3 M [™] CRYSTAL Dusted and Frosted Glass Finishes, and 3 M [™] DICHROIC Glass Finishes.

All glass finish films are ideal for privacy and decorative applications in offices, hotels, retail stores, restaurants, healthcare environments, and designed for ease of application and cleaning.

Apply to nearly any glass surface

3 M [™] Glass Finishes can be easily applied to most new or existing glass surfaces. They require no extra hardware or setup — and no added maintenance or special cleaning. Also, as needs change, these decorative films can be quickly applied and removed.










Doors



Ceilings







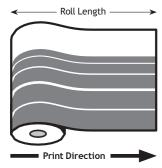
3 M[™] FASARA[™] Glass Finishes

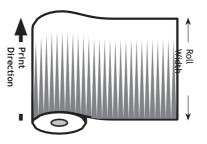
- Made from a durable polyester film with a pressuresensitive adhesive backing
- Capture the look of custom etched, cut or sandblasted glass
- Choose from a variety of patterns created in collaboration with leading designers from across the globe
- Tailor the light, privacy and style of your space
- Whiteboard WH-111G can turn any glass surface into a writable, erasable canvas



3M[™] FASARA[™] Print Direction

Print direction runs down the roll length of the film for most designs that are not Gradation, for Venetian Gradation, and for Illumina Silky-W and -S single panel sheets. Print direction runs across the roll width of the film for most Gradations and Stripe/Border designs.





3M[™] FASARA[™] Gradation Transmission

100% Transm	ission
Clear Film	
(Most Transp	arent)
<u>`</u>	,

Lower % Transmission Pattern Area (Least Transparent) For Gradations, Visible Light Tra least transparent

For Gradations, percent Transmission is an estimate of Visible Light Transmission for the most transparent and least transparent sections of the pattern. These values are typical but not warranted.



3 M[™] DI-NOC[™] Glass Finishes

- NEW portfolio added to our glass finishes collection
- Provides durable glass surfaces with a dimensional appearance
- Apply under glass surfaces including walls, panels, table tops, shelves, fixtures and more
- Available in opaque designs such as abstract, stone, fabric, woodgrain and metallic



3 M[™] CRYSTAL Dusted and Frosted Glass Finishes

- Achieve the look of sandblasted or etched glass
- Create custom cut shapes to promote your brand and design
- Provide privacy in interior or exterior spaces while keeping an open feel



3 M[™] DICHROIC Glass Finishes

- Create dynamic, color-shifting appearance in cool or warm tones influenced by the environment
- Apply film on exterior or interior glass surfaces
- Transparent dichroic color effect changes color when viewed from different angles





Contents

3M[™] Glass Finishes

3M[™] FASARA[™] Glass Finishes

7Light GraySH2GFCNL(1270mm)(37Cloud Narrow Blue GraySH2FGCNB 50 in. (1270mm)98 (1270mm)98 (1270mm)7Cloud Narrow Dark GraySH2FGCND 50 in. (1270mm)98 (1270mm)98 (1370mm)7Light GraySH2FGCND 50 in. (1270mm)98 (1370mm)98 (1370mm)7Milky Milky Dark GraySH2MAMML 60 in. (1524mm)98 (1524mm)7Milky Milky Bue GraySH2MAMMD 60 in. (1524mm)98 (1270mm)7Milky Milky Bue GraySH2MAMMB 50 in. (1270mm)98 (1270mm)9Cross Hairline MatteSH2CHMA 48 in. (1220mm)98 (1220mm)9Cross Hairline SucreSH2CHSC 48 in. (1220mm)98 (1220mm)9Cross Hairline Matte Light GraySH2CHML 48 in. (1220mm)98 (1320mm)9Cross Hairline Matte Blue GraySH2CHMAL 48 in. (1220mm)98 (1320mm)9Mosaic MatteSH2CHMAB 48 in. (1220mm)98 (1320mm)9Mosaic MatteSH2CHMAB 48 in. (1220mm)98 (1320mm)9Mosaic MatteSH2LMAA 48 in. (1220mm)98 (1320mm)9Hairline MatteSH2LMMA 48 in. (1220mm)98 (1320mm)9Mosaic MatteSH2LMAA 48 in. (1220mm)98 (1320mm)9	.4 ft. - .0m) - .0 ft. - .0 ft. -
7Cloud Narrow Light GraySH2GFCNL50 in. (1270mm)98 (1270mm)7Cloud Narrow Blue GraySH2FGCNB50 in. (1270mm)98 (1270mm)7Cloud Narrow Dark GraySH2FGCND50 in. (1270mm)98 (1270mm)7Milky Milky Light GraySH2MAMML SH2MAMML60 in. (1524mm)98 (1524mm)7Milky Milky Dark GraySH2MAMMD SH2MAMMD60 in. (1524mm)98 (1524mm)7Milky Milky Dark GraySH2MAMMB SH2MAMMB50 in. (1270mm)98 (1270mm)7Milky Milky Blue GraySH2CHMA48 in. (1220mm)98 (1220mm)9Cross Hairline MatteSH2CHMA48 in. (1220mm)98 (1220mm)9Cross Hairline MatteSH2CHML48 in. (1220mm)98 (1220mm)9Cross Hairline MatteSH2CHMAL48 in. (1220mm)98 (1320mm)9Cross Hairline MatteSH2CHMAL48 in. (1220mm)98 (1320mm)9Cross Hairline MatteSH2CHMAL48 in. (1220mm)98 (1320mm)9Maxe SH2LWMASH2LWMA48 in. (1220mm)98 (1320mm)9Maxe MatteSH2LMAA48 in. (1220mm)98 (1320mm)9Maxe MatteSH2LMAA48 in. (1220mm)98 (1320mm)9Maxe MatteSH2LMAA48 in. (1220mm)98 (1320mm)9Maxe MatteSH2LMAA48 in. (1220mm)98 (13	0m) - .4 ft. - .0m) - .4 ft. - .0m) - .4 ft. - .0m) - .4 ft. - .0m) - .0m) - .0m) -
7Blue GraySH2FGCNB $(1270mm)$ (3) 7Cloud Narrow Dark GraySH2FGCND $50 \text{ in.} (1270mm)$ 98 7Milky Milky Light GraySH2MAMML $60 \text{ in.} (1524mm)$ 98 7Milky Milky Dark GraySH2MAMML $60 \text{ in.} (1524mm)$ 98 7Milky Milky Dark GraySH2MAMMD $60 \text{ in.} (1524mm)$ 98 7Milky Milky Blue GraySH2MAMMD $60 \text{ in.} (1524mm)$ 98 7Milky Milky Blue GraySH2MAMMB $50 \text{ in.} (1270mm)$ 98 9Cross Hairline MatteSH2CHMA $48 \text{ in.} (1220mm)$ 98 9Cross Hairline SucreSH2CHMA $48 \text{ in.} (1220mm)$ 98 9Cross Hairline MatteSH2CHML $48 \text{ in.} (1220mm)$ 98 9Cross Hairline Matte Light GraySH2CHMAL $48 \text{ in.} (1220mm)$ 98 9Cross Hairline Matte Blue GraySH2CHMAL $48 \text{ in.} (1220mm)$ 98 9Mosaic MatteSH2CHMAB $48 \text{ in.} (1220mm)$ 98 9Mosaic MatteSH2LWMA $48 \text{ in.} (1220mm)$ 98 9Mosaic MatteSH2LWMA $48 \text{ in.} (1220mm)$ 98 9Mosaic MatteSH2LMMA $48 \text{ in.} (1$	0m) - .4 ft. - .0m) - .4 ft. - .0m) - .4 ft. - .0m) - .4 ft. - .0m) - .4 ft. - .0m) - .4 ft. - .0m) - .0m) - .0 ft. -
7Dark GraySH2FGCND(1270mm)(3)New Designs3 M" FASARA" Glass Finishes Frost/Matte7Milky Milky Light GraySH2MAMML60 in. (1524mm)987Milky Milky Dark GraySH2MAMMD60 in. (1524mm)987Milky Milky Dark GraySH2MAMMD60 in. (1524mm)987Milky Milky Blue GraySH2MAMMB50 in. (1270mm)989Cross Hairline SucreSH2CHMA48 in. (1220mm)989Cross Hairline SucreSH2CHSC48 in. (1220mm)989Cross Hairline MatteSH2CHML48 in. (1220mm)989Cross Hairline MatteSH2CHML48 in. (1220mm)989Cross Hairline Matte Light GraySH2CHMAL48 in. (1220mm)989Cross Hairline Matte Blue GraySH2CHMAB48 in. (1220mm)989MateSH2LWMA48 in. (1220mm)989MateSH2LMMA48 in. (1220mm)989MateSH2LMMA48 in. (1220mm)989MateSH2LMMA48 in. (1220mm)989MateSH2LMMA48 in. (1220mm)989MateSH2LMMA48 in. (1220mm)989MateSH2LWMA48 in. (1220mm)989MateSH2LMMA48 in. (1220mm)989MateSH2LMMA48 in. (1220mm)98 </td <td>0m) - .4 ft. - .4 ft. - .4 ft. - .0m) - .4 ft. - .0m) - .4 ft. - .4 ft. - .4 ft. - .4 ft. - .0m) - .0m) - .0m) -</td>	0m) - .4 ft. - .4 ft. - .4 ft. - .0m) - .4 ft. - .0m) - .4 ft. - .4 ft. - .4 ft. - .4 ft. - .0m) - .0m) - .0m) -
7 Milky Milky Light Gray SH2MAMML 60 in. (1524mm) 98 (3) 7 Milky Milky Dark Gray SH2MAMMD 60 in. (1524mm) 98 (3) 7 Milky Milky Blue Gray SH2MAMMB 50 in. (1270mm) 98 (3) 7 Milky Milky Blue Gray SH2MAMMB 50 in. (1270mm) 98 (3) 9 Cross Hairline Matte SH2CHMA 48 in. (1220mm) 98 (3) 9 Cross Hairline Sucre SH2CHML 48 in. (1220mm) 98 (3) 9 Cross Hairline Milky SH2CHML 48 in. (1220mm) 98 (3) 9 Cross Hairline Matte Light Gray SH2CHMAL 48 in. (1220mm) 98 (3) 9 Cross Hairline Matte Blue Gray SH2CHMAB 48 in. (1220mm) 98 (3) 9 Mave Matte SH2LWMA 48 in. (1220mm) 98 (3) 9 Mave Matte SH2LWMA 48 in. (1220mm) 98 (3) 9 Mave Matte SH2LMMA 48 in. (1220mm) 98 (3) 9 Masie SH2HLMA 48 in. (1220mm) 98 (3)	0m) - .4 ft. - .0m) - .0ft. -
7 Milky Milky Light Gray SH2MAMML 60 in. (1524mm) 98 (3) 7 Milky Milky Dark Gray SH2MAMMD 60 in. (1524mm) 98 (3) 7 Milky Milky Blue Gray SH2MAMMB 50 in. (1270mm) 98 (3) 7 Milky Milky Blue Gray SH2MAMMB 50 in. (1270mm) 98 (3) 9 Cross Hairline Matte SH2CHMA 48 in. (1220mm) 98 (3) 9 Cross Hairline Sucre SH2CHML 48 in. (1220mm) 98 (3) 9 Cross Hairline Milky SH2CHML 48 in. (1220mm) 98 (3) 9 Cross Hairline Matte Light Gray SH2CHMAL 48 in. (1220mm) 98 (3) 9 Cross Hairline Matte Blue Gray SH2CHMAB 48 in. (1220mm) 98 (3) 9 Mave Matte SH2LWMA 48 in. (1220mm) 98 (3) 9 Mave Matte SH2LWMA 48 in. (1220mm) 98 (3) 9 Mave Matte SH2LMMA 48 in. (1220mm) 98 (3) 9 Masie SH2HLMA 48 in. (1220mm) 98 (3)	0m) - .4 ft. - .0m) - .0ft. -
7 Dark Gray SH2MAMMD (1524mm) (3 7 Milky Milky Blue Gray SH2MAMMB 50 in. (1270mm) 98 9 Cross Hairline Matte SH2CHMA 48 in. (1220mm) 98 9 Cross Hairline Matte SH2CHMA 48 in. (1220mm) 98 9 Cross Hairline Sucre SH2CHMA 48 in. (1220mm) 98 9 Cross Hairline Milky SH2CHML 48 in. (1220mm) 98 9 Cross Hairline Milky SH2CHML 48 in. (1220mm) 98 9 Cross Hairline Matte Light Gray SH2CHMAL 48 in. (1220mm) 98 9 Cross Hairline Matte Blue Gray SH2CHMAB 48 in. (1220mm) 98 9 Wave Matte SH2CHMAB 48 in. (1220mm) 98 9 Mosaic Matte SH2LWMA 48 in. (1220mm) 98 9 Maste SH2MMA 48 in. (1220mm) 98 9 Matte SH2LWMA 48 in. (1220mm) 98 9 Matte SH2LMAA 48 in. (1220mm) 98 9 Matte SH2LMAA	0m) - .4 ft. - .0m) - .4 ft. - .0m) - .4 ft. - .4 ft. - .0m) - .0ft. -
7Blue GraySH2MAMMB(1270mm)(3)New Designs 3M" FASARA" Glass Finishes Emboss9Cross Hairline MatteSH2CHMA 48 in. (1220mm)98 (1220mm)9Cross Hairline SucreSH2CHSC 48 in. (1220mm)98 (1220mm)9Cross Hairline MilkySH2CHSC 48 in. (1220mm)98 (1220mm)9Cross Hairline MilkySH2CHML 48 in. (1220mm)98 (1220mm)9Cross Hairline Matte Light GraySH2CHMAL 48 in. (1220mm)98 (1220mm)9Cross Hairline Matte Blue GraySH2CHMAB 48 in. (1220mm)98 (1220mm)9Wave MatteSH2LWMA 48 in. (1220mm)98 (1220mm)9Mosaic MatteSH2LMMA 48 in. (1220mm)98 (1220mm)9Hairline MatteSH2LLMAA 48 in. (1220mm)98 (1220mm)9Hairline MatteSH2LLMAA 48 in. (1220mm)98 (1220mm)9Hairline MatteSH2HLMA 48 in. (1220mm)98 (1220mm)11DG-1716 Metallic Hairline- 48 in. (1220mm)92 (1220mm)11DG-432 Metallic- 48 in. (1220mm)92 (1220mm)11DG-432 Metallic- 48 in. (1220mm)92 (1220mm)11DG-432 Metallic- 48 in. (1220mm)92 (1220mm)	0m) - .4 ft. - .0m) - .4 ft. - .0m) - .4 ft. - .4 ft. - .0m) - .4 ft. - .0m) - .4 ft. - .4 ft. - .4 ft. - .4 ft. - .0m) - .4 ft. - .0m) - .4 ft. - .0m) - .0 ft. -
9Cross Hairline MatteSH2CHMA $\begin{array}{c} 48 \text{ in.} \\ (1220mm) \end{array}$ 98 (3)9Cross Hairline SucreSH2CHSC $\begin{array}{c} 48 \text{ in.} \\ (1220mm) \end{array}$ 98 (3)9Cross Hairline MilkySH2CHML $\begin{array}{c} 48 \text{ in.} \\ (1220mm) \end{array}$ 98 (3)9Cross Hairline MilkySH2CHML $\begin{array}{c} 48 \text{ in.} \\ (1220mm) \end{array}$ 98 (3)9Cross Hairline Matte Light GraySH2CHMAL $\begin{array}{c} 48 \text{ in.} \\ (1220mm) \end{array}$ 98 (3)9Cross Hairline Matte Blue GraySH2CHMAB $\begin{array}{c} 48 \text{ in.} \\ (1220mm) \end{array}$ 98 (3)9Wave MatteSH2LWMA $\begin{array}{c} 48 \text{ in.} \\ (1220mm) \end{array}$ 98 (3)9Mosaic MatteSH2HLMA $\begin{array}{c} 48 \text{ in.} \\ (1220mm) \end{array}$ 98 (3)9Hairline MatteSH2HLMA $\begin{array}{c} 48 \text{ in.} \\ (1220mm) \end{array}$ 98 (3)9Hairline MatteSH2HLMA $\begin{array}{c} 48 \text{ in.} \\ (1220mm) \end{array}$ 98 (3)11DG-1716 Metallic Hairline- $\begin{array}{c} 48 \text{ in.} \\ (1220mm) \end{array}$ (2)11DG-432 Metallic- $\begin{array}{c} 48 \text{ in.} \\ (1220mm) \end{array}$ (2) <td>0m) - .4 ft. - .0m) - .4 ft. - .0m) - .4 ft. - .0m) - .4 ft. - .0m) - .4 ft. - .0m) - .4 ft. - .0m) - .0 ft. -</td>	0m) - .4 ft. - .0m) - .4 ft. - .0m) - .4 ft. - .0m) - .4 ft. - .0m) - .4 ft. - .0m) - .4 ft. - .0m) - .0 ft. -
9Cross Hairline MatteSH2CHMA $\begin{array}{c} 48 \text{ in.} \\ (1220mm) \end{array}$ 98 (3)9Cross Hairline SucreSH2CHSC $\begin{array}{c} 48 \text{ in.} \\ (1220mm) \end{array}$ 98 (3)9Cross Hairline MilkySH2CHML $\begin{array}{c} 48 \text{ in.} \\ (1220mm) \end{array}$ 98 (3)9Cross Hairline MilkySH2CHML $\begin{array}{c} 48 \text{ in.} \\ (1220mm) \end{array}$ 98 (3)9Cross Hairline Matte Light GraySH2CHMAL $\begin{array}{c} 48 \text{ in.} \\ (1220mm) \end{array}$ 98 (3)9Cross Hairline Matte Blue GraySH2CHMAB $\begin{array}{c} 48 \text{ in.} \\ (1220mm) \end{array}$ 98 (3)9Wave MatteSH2LWMA $\begin{array}{c} 48 \text{ in.} \\ (1220mm) \end{array}$ 98 (3)9Mosaic MatteSH2HLMA $\begin{array}{c} 48 \text{ in.} \\ (1220mm) \end{array}$ 98 (3)9Hairline MatteSH2HLMA $\begin{array}{c} 48 \text{ in.} \\ (1220mm) \end{array}$ 98 (3)9Hairline MatteSH2HLMA $\begin{array}{c} 48 \text{ in.} \\ (1220mm) \end{array}$ 98 (3)11DG-1716 Metallic Hairline- $\begin{array}{c} 48 \text{ in.} \\ (1220mm) \end{array}$ (2)11DG-432 Metallic- $\begin{array}{c} 48 \text{ in.} \\ (1220mm) \end{array}$ (2) <td>0m) - .4 ft. - .0m) - .4 ft. - .0m) - .4 ft. - .0m) - .4 ft. - .0m) - .4 ft. - .0m) - .4 ft. - .0m) - .0 ft. -</td>	0m) - .4 ft. - .0m) - .4 ft. - .0m) - .4 ft. - .0m) - .4 ft. - .0m) - .4 ft. - .0m) - .4 ft. - .0m) - .0 ft. -
9SucreSH2CHSC(1220mm)(39Cross Hairline MilkySH2CHML 48 in. (1220mm)98 (1220mm)9Cross Hairline Matte Light GraySH2CHMAL 48 in. (1220mm)98 (1220mm)9Cross Hairline Matte Blue GraySH2CHMAB 48 in. (1220mm)98 (1220mm)9Cross Hairline Matte Blue GraySH2CHMAB 48 in. (1220mm)98 (1220mm)9Wave MatteSH2LWMA 48 in. (1220mm)98 (1220mm)9Mosaic MatteSH2HLMA 48 in. (1220mm)98 (1320mm)9Hairline MatteSH2HLMA 48 in. (1220mm)98 (1220mm)11DG-1716 Metallic Hairline- 48 in. (1220mm)82 (1220mm)11DG-379 Metallic Hairline- 48 in. (1220mm)82 (1220mm)11DG-432 Metallic- 48 in. (1220mm)82 (1220mm)	0m) - .4 ft. - .0m) - .4 ft. - .0m) - .4 ft. - .0m) - .4 ft. - .4 ft. - .0m) - .4 ft. - .0m) - .4 ft. - .0m) - .0 ft. -
9 Cross Hairline Milky SH2CHML 48 in. (1220mm) 98 (3) 9 Cross Hairline Matte Light Gray SH2CHMAL 48 in. (1220mm) 98 (3) 9 Cross Hairline Matte Light Gray SH2CHMAL 48 in. (1220mm) 98 (3) 9 Cross Hairline Matte Blue Gray SH2CHMAB 48 in. (1220mm) 98 (3) 9 Wave Matte SH2LWMA 48 in. (1220mm) 98 (3) 9 Mosaic Matte SH2LWMA 48 in. (1220mm) 98 (3) 9 Mosaic Matte SH2HLMA 48 in. (1220mm) 98 (3) 9 Hairline Matte SH2HLMA 48 in. (1220mm) 98 (3) 11 DG-1716 Metallic Hairline — 48 in. (1220mm) 62 (2) 11 DG-379 Metallic Hairline — 48 in. (1220mm) 62 (2) 11 DG-432 Metallic — 48 in. (1220mm) 82 (2) 11 DG-432 Metallic — 48 in. (1220mm) 82 (2)	0m) - .4 ft. - 0m) - .4 ft. - .0m) - .4 ft. - .0m) - .4 ft. - .0m) - .0 ft. -
9 Oroso from the sh2CHML (1220mm) (13 9 Cross Hairline Matte Light Gray SH2CHMAL 48 in. (1220mm) 98 9 Cross Hairline Matte Light Gray SH2CHMAB 48 in. (1220mm) 98 9 Cross Hairline Matte Blue Gray SH2CHMAB 48 in. (1220mm) 98 9 Wave Matte SH2LWMA 48 in. (1220mm) 98 9 Mosaic Matte SH2LWMA 48 in. (1220mm) 98 9 Mosaic Matte SH2LWMA 48 in. (1220mm) 98 9 Mosaic Matte SH2HLMA 48 in. (1220mm) 98 9 Hairline Matte SH2HLMA 48 in. (1220mm) 98 9 Hairline Matte SH2HLMA 48 in. (1220mm) 98 11 DG-1716 — 48 in. (1220mm) 12 11 DG-379 — 48 in. (1220mm) 12 11 DG-432 — 48 in. (1220mm) 12 11 DG-432 — 48 in. (1220mm) 12 <td>0m) - .4 ft. - 0m) - .4 ft. - .0m) - .4 ft. - .0m) - .4 ft. - .0m) - .0 ft. -</td>	0m) - .4 ft. - 0m) - .4 ft. - .0m) - .4 ft. - .0m) - .4 ft. - .0m) - .0 ft. -
9 Oroso Hainmer SH2CHMAL (1220mm) (3 9 Cross Hairline SH2CHMAB 48 in. 98 9 Matte Blue Gray SH2CHMAB 48 in. 98 9 Wave SH2LWMA 48 in. 98 9 Matte SH2LWMA 48 in. 98 9 Mosaic SH2LWMA 48 in. 98 9 Mosaic SH2MMA 48 in. 98 9 Matte SH2LWMA 48 in. 98 9 Hairline SH2HLMA 48 in. 98 9 Hairline SH2HLMA 48 in. 82 11 DG-1716 - 48 in. 82 11 DG-379 - 48 in. 82 11 DG-432 - 48 in. 8	0m) - .4 ft. - .0m) - .0 ft. -
9 Oroso frammer SH2CHMAB (1220mm) (3 9 Wave Matte SH2LWMA 48 in. (1220mm) 98 9 Mosaic Matte SH2LWMA 48 in. (1220mm) 98 9 Mosaic Matte SH2LWMA 48 in. (1220mm) 98 9 Mosaic Matte SH2MMA 48 in. (1220mm) 98 9 Hairline Matte SH2HLMA 48 in. (1220mm) 98 10 DG-1716 Metallic Hairline — 48 in. (1220mm) 82 11 DG-379 Metallic — 48 in. (1220mm) 82 11 DG-432 Metallic — 48 in. (1220mm) 82 11 DG-432 Metallic — 48 in. (1220mm) 82	0m)4 ft0m)4 ft0m)4 ft0m)4 ft0m)0 ft0 ft
9 Matte SH2LWMA (1220mm) (3 9 Mosaic Matte SH2MMA 48 in. (1220mm) 98 (3 9 Hairline Matte SH2HLMA 48 in. (1220mm) 98 (3 9 Hairline Matte SH2HLMA 48 in. (1220mm) 98 (3 New Designs 3M* DI-NOC* Glass Finishes 11 DG-1716 Metallic Hairline - 48 in. (1220mm) 82 (2 11 DG-379 Metallic Hairline - 48 in. (1220mm) 82 (2 11 DG-432 Metallic - 48 in. (1220mm) 82 (2 11 DG-432 Metallic - 48 in. (1220mm) 82 (2	0m) - .4 ft
9 Mosaic Matte SH2MMA 48 in. (1220mm) 98 (3) 9 Hairline Matte SH2MMA 48 in. (1220mm) 98 (3) 9 Hairline Matte SH2HLMA 48 in. (1220mm) 98 (3) New Designs 3M* DI-NOC* Glass Finishes (1220mm) (3) 11 DG-1716 Metallic Hairline — 48 in. (1220mm) 82 (2) 11 DG-379 Metallic — 48 in. (1220mm) 82 (2) 11 DG-432 Metallic — 48 in. (1220mm) 82 (2)	.4 ft
9 Hairline Matte SH2HLMA 48 in. (1220mm) 98 (3) New Designs 3M" DI-NOC" Glass Finishes (1220mm) (3) 11 DG-1716 Metallic Hairline — 48 in. (1220mm) 82 (2) 11 DG-379 Metallic Hairline — 48 in. (1220mm) 82 (2) 11 DG-379 Metallic Hairline — 48 in. (1220mm) 82 (2) 11 DG-432 Metallic — 48 in. (1220mm) 82 (2)	.4 ft. 0m)
New Designs 3M*DI-NOC* Glass Finishes 11 DG-1716 48 in. 82 11 DG-379 (1220mm) (2 11 DG-379 48 in. 82 11 DG-379 48 in. 82 11 DG-432 48 in. 82 11 DG-432 (1220mm) (2 11 DG-432 (1220mm) (2	.0 ft
11 DG-1716 Metallic Hairline - 48 in. (1220mm) 82 (2 11 DG-379 Metallic Hairline - 48 in. (1220mm) 82 (2 11 DG-432 Metallic - 48 in. (1220mm) 82 (2 11 DG-432 Metallic - 48 in. (1220mm) 82 (2	_
DG-379 Metallic Hairline - 48 in. (1220mm) 82 (2 11 DG-432 Metallic - 48 in. (1220mm) 82 (2 11 DG-432 Metallic - 48 in. (1220mm) 82 (2	,
11 DG-432 Metallic — 48 in. 82 (1220mm) (2	.0 ft
(.0 ft
	.0 ft
11 DG-1689 48 in. 82	.0 ft
11 DG-1156 48 in. 82	.0 ft
Textile Silk (1220mm) (2	5m)
	.0 ft .5m)
11 —	.0 ft /5m)
11 -	.0 ft 5m)
11	.0 ft .5m)
	.0 ft .5m)
	.0 ft
13	.0 ft
13 DG-1831 — 48 in. 82	.0 ft
13 DG-1587 — 48 in. 82	.0 ft
13 DG-1719 — 48 in. 82	.0 ft
13 DG-503 — 48 in. 82	.0 ft
I3 DG-504 or solution 48 in. 82 or solution 13 Color (1220mm) (2	- '/

Pg.	Pattern Name	Product Code	width	length	same color
Frost	/Matte				
15	Matte	SH2MACRX2	50 in.	98.4 ft.	_
ċ	Crystal 2		(1270mm) 50/60 in.	(30m) 98.4 ft.	
15	Matte Crystal-i	SH2MACR-I	(1270/1524mm)	(30m)	-
15	Fine Crystal	SH2FNCR	50/60 in. (1270/1524mm)	98.4 ft. (30m)	_
15	Mare	SH2FGMR	50 in. (1270mm)	98.4 ft. (30m)	Sabrina
15	Milky White	SH2MAML	40/50/60 in.	196.8 ft.	
15	Glace	SH2MAGL	(1016/1270/1524mm) 50 in.	(60m) 98.4 ft.	Several
			(1270mm) 50 in.	(30m) 98.4 ft.	Patterns Several
15	Luce	SH2FGLU SH2MLCRX	(1270mm) 50 in.	(30m) 98.4 ft.	Patterns
15	Milky Crystal	SHZMLCKA	(1270mm)	(30m)	-
15	Milky Milky	SH2MAMM	50/60 in. (1270/1524mm)	98.4 ft. (30m)	_
15	Lausanne	SH2EMLA	40/50 in. (1016/1270mm)	98.4 ft. (30m)	_
15	Oslo	SH2EMOS	40/50/60 in. (1016/1270/1524mm)	98.4 ft.	
15	Essen	SH2EMES	50 in.	(30m) 98.4 ft.	_
15		011221120	(1270mm)	(30m)	
15	Chamonix	SH2EMCH	50 in. (1270mm)	98.4 ft. (30m)	-
15	Cielo	SH2FGCE	50 in.	98.4 ft.	Acrica
15		SHZFGCE	(1270mm)	(30m)	Aerina
15	Opaque White	SH2MAOW	49.2 in. (1250mm)	98.4 ft. (30m)	—
15	Opaque ^{Black}	SH2BKOP	50 in. (1270mm)	98.4 ft. (30m)	Illumina Black
15	Reflect	RE1SIAR	50 in. (1270mm)	98.4 ft. (30m)	Several Patterns
15	Whiteboard	WH-111-G	49.2 in. (1250mm)	98.4 ft. (30m)	_
Grada	tion		(12301111)	(3011)	
orudu	Cloud	SH2FGCL	50 in.	98.4 ft.	_
17	White Cloud Narrow	SH2FGCN	(1270mm) 50 in.	(30m) 82 ft.	
	White Illumina	SH2SSIM-S	(1270mm) 50 in.	(25m) 98.4 ft.	_
17	Silky-S		(1270mm)	(30m)	
1/	Illumina Silky-W	SH2SSIM-W	50 in. (1270mm)	98.4 ft. (30m)	-
19	Diamond Ghost Reflect	SH2SIDGR	50 in. (1270mm)	98.4 ft. (30m)	Reflect
19	Diamond	SH2SIDR	50 in.	98.4 ft.	Reflect
	Reflect Illumina		(1270mm) 50 in.	(30m) 98.4 ft.	
19	Reflect	SH2SIIM	(1270mm)	(30m)	-
19	Illumina	SH2FGIM	50 in. (1270mm)	98.4 ft. (30m)	Luce
19	Illumina-g	SH2FGIM-G	50 in. (1270mm)	98.4 ft. (30m)	Glace
19	Illumina Black	SH2BKIM	50 in. (1270mm)	98.4 ft. (30m)	Opague Black
21	Diamond	SH2FGDM	50 in. (1270mm)	98.4 ft. (30m)	Luce
21	Tsurugi	SH2FGTG	50 in.	98.4 ft.	_
21	Venetian	SH2FGVN	(1270mm) 50 in.	(30m) 98.4 ft.	Luce
			(1270mm) 50 in.	(30m) 98.4 ft.	
21	Aerina	SH2FGAR	(1270mm)	(30m)	Cielo
21	Sabrina	SH2FGSB	50 in. (1270mm)	98.4 ft. (30m)	Mare
21	Lontano	SH2FGL0	50 in. (1270mm)	98.4 ft. (30m)	_

5



Contents

3M[™] FASARA[™] Glass Finishes

3M[™] FASARA[™] Glass Finishes

Pg. Natu	Pattern Name ural/Washi	Product Code	width	length	same color
23	Purgos	SH2TPG	50 in.	98.4	
23	Pyrgos	SHZIPG	(1270mm	ft.	-
) 50 in.	(30m) 98.4	
23	Frost Walnut	SH2PTFW	(1270mm	ft.	_
)	(30m)	
23	Frost Walnut	SH2PTFWS	50 in.	98.4	_
	Smoke		(1270mm)	ft. (30m)	
	D'I	CUODEDI	, 50 in.	98.4	
23	Rikyu	SH2PTRK	(1270mm	ft.	-
)	(30m)	
23	Straight	SH2FGSW	50 in. (1270mm	98.4 ft.	-
	Washi)	(30m)	
23	Sagano	SH2PTSA2	50 in.	98.4	
25	Sagano	SHZHIJAZ	(1270mm	ft.	
) 50 in.	(30m) 98.4	
23	Yamato	SH2PTYA	(1270mm	ft.	-
)	(30m)	
23	Altair	SH2FGAT	50 in.	98.4	_
			(1270mm)	ft. (30m)	
22	Grain	CHACCOC	50 in.	98.4	
23	Silver	SH2CSGS	(1270mm	ft.	-
	Currier) 50 in.	(30m) 98.4	
23	Grain Champagne Gold	SH2CSGC	(1270mm	90.4 ft.	-
	champagne ootu)	(30m)	
23	Vega	SH2GFVG	50 in.	98.4	_
25	vega	511201 VO	(1270mm	ft.	
Fabr	ic)	(30m)	
			50 in.	98.4	
25	Linen Crystal	SH2LNCR	(1270mm	ft.	-
)	(30m)	
25	Burlap	SH2FGBL	50 in. (1270mm	98.4 ft.	-
)	(30m)	
25	Burlap	SH2CSBLC	50 in.	98.4	
25	Champagne Gold	SHEESDEC	(1270mm	ft.	
			, 50 in.	(30m) 98.4	
25	Canvas	SH2FGCV	(1270mm	ft.	-
)	(30m)	
25	Canvas	SH2CSCVC	50 in. (1270mm	98.4 ft.	_
	Champagne Gold)	(30m)	
25	Linen	SH2FGLN	50 in.	98.4	
25	LINEIT	SHZI GLIN	(1270mm	ft.	—
) 50 in.	(30m) 98.4	
25	Sensai Linen	SH2FGSE	(1270mm	ft.	-
)	(30m)	
25	Sensai Linen	SH2CSSEC	50 in.	98.4	_
	Champagne Gold		(1270mm)	ft. (30m)	
25	Buckram	SH2FGBU	50 in.	98.4	
25	BUCKFarm	SHZFGDU	(1270mm	ft.	-
	Budram) 50 in.	(30m) 98.4	
25	Buckram Pearl + Gray	SH2FGBUG	(1270mm	90.4 ft.	-
)	(30m)	
25	Weave	SH2MWG	50 in.	98.4	_
-	Pearl + Dark Gray		(1270mm)	ft. (30m)	
25	Weave	CHOEMAND	50 in.	98.4	
25	Pearl	SH2EMWP	(1270mm	ft.	_
Car	motric)	(30m)	
Geo	metric		50 in.	98.4	
27	Grid	SH2FGGD	(1270mm	90.4 ft.	Luce
)	(30m)	
27	Grid	SH2SIGDR	50 in.	98.4	Reflect
_/	Reflect		(1270mm)	ft. (30m)	
	Chain Mesh	CURCICAR	50 in.	98.4	
27	Reflect	SH2SICMR	(1270mm	ft.	Reflect
)	(30m)	
27 Fo	r & telto Glass Sations	SH2CSC	50 in. (1270mm	98.4 ft.	-
)	(30m)	
27	Cut Glass	SH2CSCP	50 in.	98.4	_
21	Pearl	2	(1270mm	ft. (30m)	
	Cut Glass	01120202	, 50 in.	98.4	
27	Silver	SH2CSCS	(1270mm	ft.	_
)	(30m)	

Pg.	Pattern Name	Product Code	width	length	same color
Strip	e				
29	Fusion Pearl	SH2CSFP	50 in. (1270mm)	98.4 ft. (30m)	_
29	String	SH2PTST	50 in. (1270mm)	98.4 ft. (30m)	_
29	Wind	SH2PTWD	50 in. (1270mm)	98.4 ft. (30m)	_
29	String Reverse	SH2PTSTR	50 in. (1270mm)	98.4 ft. (30m)	
29	Safari	SH2PTSR	50 in. (1270mm)	98.4 ft. (30m)	
29	Fine String	SH2PTFS	50 in. (1270mm)	98.4 ft. (30m)	_
31	Arpa	SH2FGAP	50 in. (1270mm)	98.4 ft. (30m)	Luce
31	Arpa Crystal	SH2APCR	50 in. (1270mm)	98.4 ft. (30m)	_
31	Arpa Black	SH2BKAP	50 in. (1270mm)	98.4 ft. (30m)	_
31	Fine	SH2FGFN	50 in. (1270mm)	98.4 ft. (30m)	Luce
31	Seattle	SH2DGST	50 in. (1270mm)	98.4 ft. (30m)	_
31	Seattle Fine	SH2DGST-f	50 in. (1270mm)	98.4 ft. (30m)	_
31	Shutie	SH2FGST	50 in. (1270mm)	98.4 ft. (30m)	Luce
31	Shutie ^{Black}	SH2BKST	50 in. (1270mm)	98.4 ft. (30m)	_
Strip	e/Border				
33	Leise	SH2FGLS	50 in. (1270mm)	98.4 ft. (30m)	Luce
33	Paracell	SH2FGPR	50 in. (1270mm)	98.4 ft. (30m)	Luce
33	Slat	SH2FGSL	50 in. (1270mm)	98.4 ft. (30m)	Luce
33	Slat-g	SH2FGSL-G	50 in. (1270mm)	98.4 ft. (30m)	Glace
Dot					
35	Aura 9	SH2PCA9	50 in. (1270mm)	98.4 ft. (30m)	_
35	Luna 9	SH2PCL9	50 in. (1270mm)	98.4 ft. (30m)	Luce
35	Luna 6	SH2PCL6	50 in. (1270mm)	98.4 ft. (30m)	Luce
35	Vista	SH2FGVI	50 in. (1270mm)	98.4 ft. (30m)	Luce
35	Shizuku	SH2FGSK	50 in. (1270mm)	98.4 ft. (30m)	
35	Kanon	SH2FGKN	50 in. (1270mm)	98.4 ft. (30m)	_

$3\,\ensuremath{\mathsf{M}}\xspace^{\,\ensuremath{\mathsf{N}}\xspace}$ CRYSTAL Dusted and Frosted Glass Finishes

Pg.	Pattern Name	Product Code	width	length			
CRYS	CRYSTAL Dusted and Frosted						
37	Dusted White	7725SE-314	48/60 in. (1220/1524mm)	150 ft. (46m)			
37	Frosted White	7725SE-324	48/60 in. (1220/1524mm)	150 ft. (46m)			
37	Frosted Gold	7725SE-331	48 in. (1220mm)	150 ft. (46m)			

3M[™] DICHROIC Glass Finishes

Pg.	Pattern Name		Product Code	width	length
DICH	ROIC				
37	Blaze	ð.	DF-PA Blaze	48 in. (1220mm)	98.4 ft. (30m)
37	Chill	Č.	DF-PA Chill	48 in. (1220mm)	98.4 ft. (30m)





Cloud Narrow Light Gray SH2FGCNL

NEW DESIGNS

Our global design team has leveraged the latest trends from regions and markets around the world to deliver the best results for your projects.

Since 1889

Gradation



Cloud Narrow Light Gray

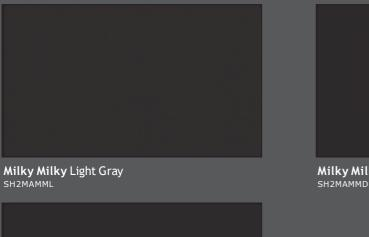


Cloud Narrow Blue Gray SH2FGCNB



Cloud Narrow Dark Gray SH2FGCND

Frost/Matte




Milky Milky Dark Gray

Milky Milky Blue Gray

Emboss

8














3 M™ DI-NOC™ Glass Finishes








DG-1716 Metallic Hairline



DG-432 Metallic



DG-1689 Textile Silk



DG-1613 Textile Silk




DG-1022 Fine Wood



3M[™] DI-NOC[™] Glass Finishes

DG-379 Metallic Hairline




DG-1786 Textile



DG-1156 Textile Silk




DG-1129 Fine Wood



DG-1751 Fine Wood




3 M™ DI-NOC™ Glass Finishes



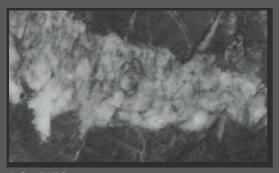





DG-1678 Abstract



DG-1161 Abstract



DG-1587 Stone



DG-503 Solid Color

3M[™] DI-NOC[™] Glass Finishes




DG-1528 Abstract



DG-1831 Stone



DG-1719 Mortar/Stucco



DG-504 Solid Color

Since 1889

Frost/Matte



Matte Crystal 2 SH2MACRX2



Mare SH2FGMR



Luce SH2FGLU



Lausanne SH2EMLA



Chamonix SH2EMCH



Opaque Black SH2BKOP



Matte Crystal-i SH2MACR-I



Milky White SH2MAML



Milky Crystal SH2MLCRX Streeterior



Oslo SH2EMOS



Cielo SH2FGCE




Reflect RE1SIAR



Fine Crystal SH2FNCR



Glace SH2MAGL



Milky Milky SH2MAMM



Essen SH2EMES



Opaque White



Whiteboard (dry erase) WH-111-G



Frost/Matte

15



Matte Crystal 2 SH2MACRX2



Mare SH2FGMR



Luce SH2FGLU



Lausanne SH2EMLA



Chamonix SH2EMCH



Opaque Black SH2BKOP



Matte Crystal-i SH2MACR-I



Milky White SH2MAML



Milky Crystal SH2MLCRX Arterior




Oslo SH2EMOS



Cielo SH2FGCE



Reflect RE1SIAR



Fine Crystal SH2FNCR



Glace SH2MAGL



Milky Milky SH2MAMM



Essen SH2EMES



Opaque White SH2MAOW



Whiteboard (dry erase) WH-111-G



16



Cloud White SH2FGCL



Illumina Silky-W SH2SSIM-W

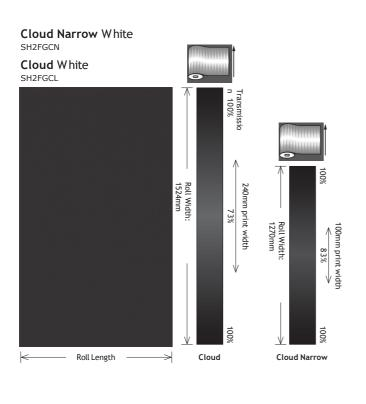


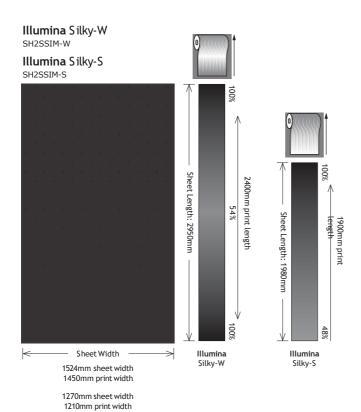
Cloud is a center gradation available in full rolls with the print direction across the roll. The gradation becomes transparent at both edges across the roll.

Cloud

Roll width: 1524mm with 240mm print width in center.

Cloud Narrow Roll width: 1270mm with 100mm print width in center.





Illumina Silky-W and Illumina Silky-S are provided in single panel sheets with the print direction down the sheet length, wound on a small roll.

The printed area for Illumina Silky does not continue all the way to the width of the sheets.

Illumina Silky-W

A center gradation which becomes transparent at both ends of the sheet. Sheet size: 2950mm x 1524mm Printed area: 2400mm x 1450mm Sheet size: 2950mm x 1270mm Printed area: 2400mm x 1210mm

Illumina Silky-S

A single gradation that becomes transparent on one end of the sheet. Sheet size: 1980mm x 1524mm Printed area: 1900mm x 1450mm Sheet size: 1980mm x 1270mm Printed area: 1900mm x 1210mm

Since 1889

Gradation



Illumina Reflect


Illumina

Illumina-g






19




20





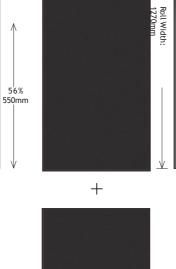



21





Λ





Λ



Cielo SH2FGCE

Natural/Washi



Vega SH2FGVG




Λ







Frost Walnut SH2PTFW



Natural/Washi

Frost Walnut Smoke SH2PTFWS



Rikyu SH2PTRK



Yamato SH2PTYA



Altair SH2FGAT



Vega SH2FGVG



Straight Washi SH2FGSW




Grain Silver SH2CSGS



Grain Champagne Gold

Fabric







Fabric



Linen Crystal SH2LNCR



Linen SH2FGLN




Burlap SH2FGBL



Canvas SH2FGCV



Sensai Linen SH2FGSE



Burlap Champagne Gold




Canvas Champagne Gold



Sensai Linen Champagne Gold



Buckram SH2FGBU



Buckram Pearl + Gray SH2FGBUG




Weave Pearl + Dark Gray SH2EMWG




Weave Pearl

Geometric






Cut Glass Pearl SH2CSCP




Grid SH2FGGD



Grid Reflect




Chain Mesh Reflect




27

Geometric

Cut Glass




Cut Glass Pearl SH2CSCP




Cut Glass Silver SH2CSCS











Fusion Pearl



Wind SH2PTWD



Safari SH2PTSR




String Reverse SH2PTSTR



Fine String SH2PTFS





Shutie Black SH2BKST





Arpa SH2FGAP




Arpa Black SH2BKAP



Seattle SH2DGST



Shutie SH2FGST



Arpa Crystal SH2APCR



Fine SH2FGFN



Seattle Fine SH2DGST-F




Shutie Black

Stripe/Border

32






Leise SH2FGLS



Stripe/Border


33



Leise SH2FGLS



Paracell SH2FGPR




Slat SH2FGSL



Slat-g SH2FGSL-G Dot





Vista SH2FGVI

Dot






Aura 9 SH2PCA9




Luna 9 SH2PCL9



Luna 6 SH2PCL6



Vista SH2FGVI



Shizuku SH2FGSK



Kanon SH2FGKN



CRYSTAL Dusted and Frosted



This custom-cut design was created using $3M^{\mbox{\tiny TM}}$ CRYSTAL Dusted White pattern.



DICHROIC DF-PA Chill



CRYSTAL Dusted and Frosted

37



Dusted White 7725SE-314 August Exterior




Frosted White 7725SE-324




Frosted Gold 7725SE-331

DICHROIC



Blaze DF-PA Blaze




Chill DF-PA Chill



38

Explore the possibilities with $3M^{M}$ Glass Finishes.



Illumina Black SH2BKIM

Thank You



DELHI: A-17, Block B-1, Mohan Cooperative Indl. Estate, New Delhi-110044, India Tel. 011-46351134 Mobile:+91 9873246665, 9873844459 Email: <u>info@gmgrindia.in</u> <u>support@gmgrindia.in</u> MUMBAI: Unit No. 33, Damji Shamji Industrial Estate Off, Mahakali Caves Road, Andheri (East), Mumbai Tel. 011-46351134 Mobile:+91 9873246665, 9920998807 Email: info@gmgrindia.in support@gmgrindia.in

